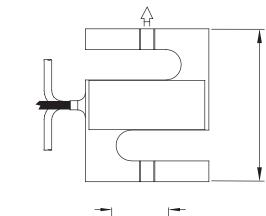
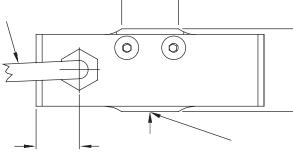
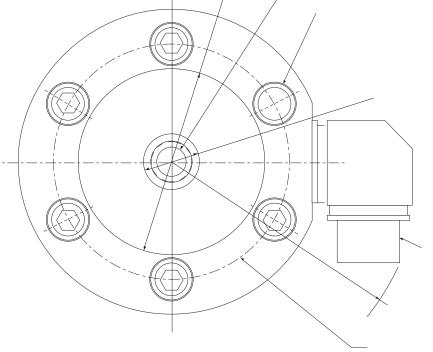
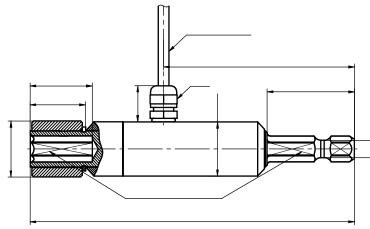
# Interface **OEM**











The World Leader in Force Measurement Solutions™



<sup>terface</sup>

1000 lbf

1420BLX-1000 SAN 000000A

3.203

nbn Austria GmbH

### Interface is a top pick by original equipment manufacturers, because we are an OEM that designs, engineers, builds, and tests the world's leading precision force and torque measurement solutions.

Interface is the partner you can trust to develop and manufacture the precise standards that are needed for every element we build that is essential in your application. We are experts in engineering Interface products for OEMs to sell as a stand-alone product or component within a product.

Whether you are looking for a uniquely designed precision load cell, torque transducer, multi-axis sensor, or miniature load cell, Interface has the capability and capacity to deliver high volume components. Specifications that are unique to a proprietary component is what we specialize in through our OEM solutions team. We can help with creating customized load pins, tension links, load shackles and instrumentation.

# We provide a range of products, services, and design capabilities in supporting OEM solutions, by designing and building custom solutions to fit your requirements, including:

- Products Requiring Sensor Technology Components
- Sensors Utilized to Measure Force, Weight or Torque
- Management of Test and Measurement Processes and Protocols
- Safety Requirements or Certifications for Quality
- Precision Performance Requirements and Testing



Our team is an extension to your team members, from product designers to test engineers, working together to get you exactly what you need. Throughout the entire process, from specification and design, to production and shipment- communication for your needs is our top priority. Our dedicated OEM team partners with our customers in engineering create solutions that are high quality, high performance, efficient, and affordable. Your success is our success.

#### Interface takes on the role of your extended team member as:


- Supply Chain Manager for Interface Parts Integrator
- Design House Sharing Drawings and Specs
- Product Engineer, Designer, and Developer Resources
- Product Manager to Oversee Design and Build
- Production Team Members

Flexibility, dedicated resources, expertise, and OEM knowledge are key to our achievements in the limitless industries that are in need for OEM solutions from the best in sensor technologies, strain gages and customized components.



#### We service many industries with OEM solutions, including:

- Aerospace and Defense Contractors
- Robotics and Industrial Automation Makers
- Transportation Vehicles and Automotive Equipment
- Medical and Healthcare Devices
- Power, Energy and Mining Suppliers
- Computers and Electronic Technology Hardware Companies
- Agriculture Heavy Equipment and Materials
- Maritime Industry Sources
- Infrastructure Projects and Suppliers



#### **Product Examples Available for High Volume OEM and Custom Solutions**



2400 Standard Stainless Steel Low Capacity Load Cell 100 lbf to 5K lbf 0.44 kN to 22 kN



SSB Sealed Beam Load Cell 50 lbf to 10K lbf 222 N to 44.48 kN



SML Low Height S-Type Load Cell 5 lbf to 2,000 lbf 22 N to 9 kN



MSC Mini Column Compression Load Cell ? lbf to ? lbf ? kN to ? kN



SMT Overload Protected S-Type Load Cell 1.1 lbf to 450 lbf 5 N to 2,000 N



SSM or SSM2 Sealed S-Type Load Cell 50 lbf to 10K lbf 200 N to 50 kN



SMA Miniature S-Type Load Cell 15 lbf to 200 lbf 60 N to 900 N



WMC Miniature Sealed Stainless Steel Load Cell 5 lbf to 500 lbf 22 N to 2,200 N



TS17 Hex Drive Style Reaction Torque Transducer 1.7 lbf-in to 177 lbf-in 0.2 Nm to 445 kN



TS15 Female Square Drive to Flange Style Reaction Torque Transducer 17.7 lbf-in to 44.3K lbf-in 2 Nm to 5K Nm



MRT2P Miniature Overload Protected Flange Style Reaction Torque Transducer 17.7 lbf-in to 17.7 lbf-in 0.2 Nm to 2 Nm



100 lbf, 50 lbf-in 444.9 N to 5.6 Nm

ConvexBT Load Button Load Cell 5 lbf to 1,000 lbf 22.24 N to 4.44 N

#### Ready to get started? Request an OEM Solution

It's never too early to start the conversations on how Interface can provide you a uniquely designed, reliable, accurate sensor technology that fits your exact requirements. Contact us today and let us know what you have in mind. We are ready to help. Our OEM Solutions Team can help you with your unique requirements. Our engineer and applications experts work with you to review your needs and discuss how we can help.

Contact us and tell us about your application, what are you looking to accomplish and if there are any special requirements we should be aware of in the design phase.

We will want to gather the specifications of product requirements, referencing any existing Interface product types and models, capacity, connectors and special part details related to the sensor or any other components. Estimating volumes and timing will also give us great insight into how we can support your exact requirements.

## Interface OEM

- 2-Axial Torsion
- Low Capacity
- Column Compression
- Compression Only
- Hex Drive Style
- Square Drive Style
- Flange Style
- Sealed
- Column and Rod End
- Stainless
- Load Button
- Overload Protected
- Load Washer
- Beam Type
- S-Type

Interface force measurement OEM products are available in many design configurations for project designs requiring the highest performance.

To learn more about the Interface products or force measurement solutions call 480-948-5555. Interface is the world's trusted leader in technology, design and manufacturing of force measurement solutions. Our clients include a "who's who" of the aerospace, automotive and vehicle, medical device, energy, industrial manufacturing, test and measurement industries.

Interface engineers around the world are empowered to create high-level tools and solutions that deliver consistent, high quality performance. These products include load cells, torque transducers, multi-axis sensors, wireless telemetry, instrumentation and calibration equipment.

Interface, Inc., was founded in 1968 and is a US-based, woman-owned technology manufacturing company headquartered in Scottsdale, Arizona.



7418 East Helm Drive, Scottsdale, AZ 85260 • 480.948.5555 • interfaceforce.com

Aufgrund laufender Weiterentwicklungen sind Änderungen der Spezifikationen vorbehalten. Alle Angaben vorbehaltlich Satz- und Druckfehlei



Tel. +43 316 40 28 05 | Fax +43 316 40 25 06

